The Association between Body Mass Index and Cardiovascular-Related Mortality: A Systematic Review and Meta-Analysis

by Ayu Anulus

Submission date: 04-Sep-2022 08:55AM (UTC-0400)

Submission ID: 1892265087

File name: between_Body_Mass_Index_and_Cardiovascular-Related_Mortality.pdf (712.44K)

Word count: 5142 Character count: 27561

How to Cite:

Widiyanto, A., Duarsa, A. B. S., Atmojo, J. T., Arjita, I. P. D., Anulus, A., Putri, S. I., & Fajriah, A. S. (2022). The association between body mass index and cardiovascular-related mortality: A systematic review and meta-analysis. *International Journal of Health Sciences*, 6(S4), 404–420. https://doi.org/10.53730/ijhs.v6nS4.5525



The Association between Body Mass Index and Cardiovascular-Related Mortality: A Systematic Review and Meta-Analysis

Aris Widiyanto

Nursing Study Program, School of Health Sciences Mamba ul Ulum Surakarta, 57127 Surakarta, Indonesia

45tha Budi Susila Duarsa

Faculty of Medicine, Al-Azhar Islamic University, 83232 Mataram, Indonesia

Joko Tri Atmojo

Nursing Study Program, School of Health Sciences Mamba ul Ulum Surakarta, 57127 Surakarta, Indonesia

I Putu Dedy Arjita

Faculty of Medicine, Al-Azhar Islamic University, 83232 Mataram, Indonesia

15u Anulus

Faculty of Medicine, Al-Azhar Islamic University, 83232 Mataram, Indonesia

Santy Irene Putri

Midwifery Study Program, Tribhuwana Tunggadewi University, 65144 Malang, Indonesia

Asruria Sani Fajriah

Midwifery Study Program, Strada Indonesia Institute of Health Sciences, 64133 Kediri, Indonesia

Abstract---The relationship between body mass index (BMI) and cardiovascular (CVD) related mortality has been extensively investigated in the general population. However, the research on this matter is relatively limited, and the conclusions from these studies are inconsistent. This study aimed to review the association between body mass index with CVD related mortality. Articles that reported hazard ratio (HR) for all-cause mortality using standard BMI categories of general populations of adults were selected from the following databases including PubMed, ProQuest, Springer link, and Science direct for English language articles published until 2022. Ten studies

International Journal of Health Sciences ISSN 2550-6978 E-ISSN 2550-696X © 2022.

Corresponding author: Widiyanto, A.; Email: widiyanto.aris99@gmail.com

**Manuscript submitted: 18 Jan 2022, Manuscript revised: 09 Feb 2022, Accepted for publication: 27 March 2022 404

were included in this study. Random and Fixed-effects summary of CVD-related mortality HRs were 1.72 (95% CI, 1.51-1.97) for underweight, 1.40 (95% CI, 1.15-1.69), and 1.33 (95% CI, 1.17-1.52) for obesity. Being underweight and obese might increase CVD related mortality in all populations, including males and females.

Keywords---cardiovascular-related mortality, body mass index, cohort, meta-analysis.

Introduction

Cardiovascular disease, chronic respiratory disease, and cancer are leading causes of death worldwide (World Health Organization (WHO), 2014). Between 1990 and 2020, the increase in death from coronary heart disease (CHD) is expected to be 120% in women and 137% in men in low and middle income countries, and 29% and 48%, respectively, among high income countries (Chen et al., 2013). In 2011, the United Nations formally recognized noncommunicable diseases, including CVD, as a major global health concern and announced a worldwide action plan against these diseases (UN, 2011). The Sustainable Development Goals (SDGs), released by the United Nations General Assembly in 2015, include the target of a reduction in premature mortality owing to noncommunicable diseases by one-third by 2030 (UN, 2015).

A large number of epidemiologic studies have evaluated the associations between body weight and, more often, the body-mass index (BMI; the weight in kilograms divided by 13 te square of the height in meters) and a wide range of health outcomes. Obesity is associated with multiple chronic diseases, including type 2 diabetes, hypertension, coronary heart disease, stroke, and several cancers (Haslam and James, 2005).

The WHO listed overweight and obesity as the fifth leading risk factor for death globally in 2008. At least 2.8 million adults die each year as a result of being overweight or obese. Most 14 the large prospective observational studies that evaluated the relationships between BMI and risks of all-cause and cause-specific mortality were carried out in European, America and a few Asian countries (Zheng et al., 2011; Flegal et al., 2013). The association between BMI and mortality could depend on ethnicity. In contrast to conventional beliefs that obesity and overweight status are associated with increased mortality, a previous study showed that overweight status could decrease all-cause mortality (Feigin et al., 2005).

There is a controversy arise tween the relation of weight categories and mortality because studies of body mass index (BMI; calculated as weight in kilograms divided by height in meters squared) and mortality have used a wide variety of BMI categories and varying reference categories, which can make findings appear more variable than when standard categories are used and also can make it difficult to compare and synthesize studies. A report2 in 1997 from the World Health Organization Consultation on Obesity defined BMI-based categories of underweight, normal weight, preobesity, and obesity. The same

cu[4]f BMI values were adopted by the National Heart, Lung, and Blood Institute in 1998 ('Clinical guidelines on the identification, evaluation, and treatment of overweight and obesity in adults: executive summary. Expert Panel on the Identification, Evaluation, and Treatment of Overweight in Adults.', 1998; Obesity: preventing and managing the global epidemic. Report of a WHO consultation., 2000).

Although a high BMI is generally accepted as an indicator of obesity, the relationships between BMI and cardiovascular mortality remain controversial. Therefore this study aimed to investigate the association between BMI and CVD-related mortality.

Method



This was a systematic review and meta-analysis of cohort studies that the association between BMI categories and CVD-related mortality. The BMI categories used were underweight, overweight, and to besity compared to normal BMI. Article searches for this study were using the Preferred Reporting Items for Systematic Reviews and Meta-analyses (PRISMA) guideline (Page et al., 2021).

Searching Strategy

A comprehensive search was conducted to find relevant articles from electronic databases and grey literature published until 2022 in English language articles. Electronic databases PubMed, ProQuest, Springer link, and Science direct were utilized for searching relevant priciples. Literature searches were carried out to identify studies investigating the association between body mass index and all-cause mortality. An initial search was performed based on the framework of PICO (participants, comparison, intervention, and outcomes) and key terms. The following key terms were used, including "body mass index" [Mesh] OR "body mass index" [tw] AND "cardiovascular mortality" [Mesh] AND "cardiovascular mortality" [Mesh] AND "cardiovascular mortality" [tiab] AND "cardiovascular" [tw] AND "cohort" [Mesh] OR "cohort" [tw] AND "cohort" [tiab].

Inclusion and Exclusion Criteria

The inclusion criteria for this meta-analysis were, articles that reported HRs for CVD-related mortality using standard body mass index (BMI) categories of general populations of adults. Articles will be excluded if did not contain CVD-related of death.

The Selection of Study

A screening process was conducted by two authors independently. In the first stage, reviewers independently extracted information from potentially relevant titles and abstracts in the studies. The screened studies were then included in the second stage for a review of the full text. Again, independently, two authors read and evaluated the full-text articles based on predefined exclusion and inclusion criteria. Finally, two authors compared the results, and any differences were resolved by reaching a consensus. Through this process, articles qualifying for meta-analysis were included.

Extraction of Data

Two authors independently extracted data from included articles into the structured table. The extracted data consisted of the first author, year of publication, study design, settings, country, mean participant age, sample size, year of follow-up, BMI categories, hazard ratio with CI 95%, and adjusted factors within the study.

Bias and Quality Assessment

This study used Cochrane Collaboration's Risk of Bias tool in Non-Randomized Studies-of Interventions (ROBINS-I) to evaluate the risk of bias in the included studies by two authors independently. The risk of bias was examined in the Cochrane Risk of Bias tool following these criteria: Bias due to confounding, Bias in the selection of participants into the study, Bias in the classification of interventions, Bias due to deviations from intended interventions, Bias due to missing data, Bias in the measurement of the outcome, and Bias in a selection of the reported result or bias publication (Sterne JAC, Hernán MA, Reeves BC, Savović J, Berkman ND, Viswanathan M, Henry D, 2016). In addition, the risk of bias for each domain could be rated in three categories: high risk, low risk, and unclear.

Statistical Analysis

By utilizing Review Manager (REVMAN) 5, statistical analysis was performed to inspect the effect of BMI on mortality rate. Extracted data, including the hazard ratio and CI 95% were entered into REVMAN. The effect size was calculated as a hazard ratio with a confidence interval of 95% and a two-sided pvalue less than 0.05, signifying a statistical significance difference between groups. The pooled hazard ratio was utilized to estimate the effect of BMI on mortality rate. To provide more detailed results, the authors performed subgroup analyses based on the studies' characteristics. The following subgroup was included sample size divided into general, male and female populations. The heterogeneity between studies was measured statistically by using the intuitive index (I2). An intuitive index is a total variation across studies that describe the percentage because of heterogeneity instead of the error of the sample (Deeks JJ, Higgins JPT, 2019). An I2 value of more than 50% indicates a substantial heterogeneity level (JPT, 2003). Random effect analysis models are used if heterogeneity is detected by more than 50%(OM, 2018). Publication bias was assessed by funnel plot asymmetry test. The symmetrically distributed shape of funnel plots indicates no potential publication bias; otherwise, the asymmetrical shape of funnel plots signifies potential publication bias (Godavitarne et al., 2018).

Results

A total of 817 published articles were collected from online databases, including PubMed, ProQuest, Science Direct, and Springer Link. All articles had published until 2022. After deleting the identical ones, 50 abstracts were obtained. After the review of the abstract, Ten articles were chosen for review of the

full text and were eligible for inclusion criteria. Eight articles were selected for qualitative synthesis and only 8 articles were included in quantitative synthesis because of the unmatched BMI denominator. Figure 1 reveals the PRISMA flowchart of the article selecting process.

Included Studies Characteristics

The included studies' characteristics can be found in Table 1. The study's characteristics consisted of the author, years of publication, country, study design, sample size, duration of follow-up, hazard ratio with CI 95%, and adjusted factors. Four studies were carried out in Korea, one in Canada, one in Japan, one in Malaysia, one in Taiwan, and two in the USA. Overall, 1,094,624 respondents were included in this study from all articles. The longest year of followed up was 51 years. Meanwhile, the shortest was 2 years.

The Association between BMI and CVD Related Mortality

7able 1 displays the effect size and 95%CI of the included Studies. The association between BMI and CVD-related mortality was evaluated in 6 studies. Due to variant heterogenity, a fixed and random effect model was employed to evaluate the differences in effect BMI on CVD-related mortality between the control (BMI normal) and intervention group. The denominator for BMI was underweight (BMI of <18.5), overweight or pre-obesity (BMI of 25–<30), and obesity (BMI of >30) were calculated then compared to normal weight (BMI of 18.5–<25). We performed the subgroup analysis based on gender (mix/ general (male and female), female only, and male-only).

The pooled effect size of the hazard ratio of the underweight category was 1.40 (95% CI, 1.15-1.69), and it was statistically significant (p<0.0006), favoring the control group (normal BMI). There was low heterogeneity between studies, and it was statistically significant ($I^{2}=54\%$; p<0.01) (figure 2). The results of the publication bias assessment showed an asymmetrical funnel plot leaning towards the left side indicating there is publication bias existed. It also described that the result was slightly underestimated (figure 3).

The pooled effect size of the hazard ratio of overweight was 1.23 (95% CI 1.17-1.52), and it was statistically significant (p= 0.001), favoring the control group. There was also low heterogeneity between studies, and it was statistically not significant (I² = 47%; p= 0.13) (figure 4). The results of the publication bias assessment showed a symmetrical funnel plot indicating there is no publication bias existed (figure 5). We did perform the analysis of overweight, but we also wanted to describe the review to strengthen the deteriornation of the relationship between overweight and CVD-related mortality. Hong et al., (2015), Katzmarzyk et al., (2012), and Kong et al., (2017) suggested based on the result of their study that there is a different result between men and women regarding the relation between BMI overweight and CVD-related mortality, which men favor the overweight for increasing the mortality, vise versa women favor overweight for decreasing the mortality compare to normal BMI. Kim et al., (2015) and Luijckx et al., (2019) describe otherwise, overweight women had a higher risk of CVD-related mortality than men or all participants combined.

Lin et al., (2021) stated in their study that overweight people had a lower risk of CVD-related mortality. Kee et al., (2017) and Lee et al., (2018) suggested there was no difference between the overweight and normal category in their association with CVD-related mortality

The pooled effect size of the hazard ratio of obesity was 1.33 (95% CI 1.17-1.52), and it was statistically significant (p< 0.0001), favoring the control group. There was also low heterogeneity between studies, and it was statistically not significant ($I^2 = 0\%$; p= 0.55) (figure 6). The results of the publication bias assessment showed an asymmetrical funnel plot leaning towards the left side indicating there is publication bias existed. It also described that the result was slightly underestimated (figure 7).

Discussion

Our study result suggested there is an association between all BMI categories and CVD-related mortality. Being underweight, overweight, or obese had higher risk of CVD-related mortality. A result of study by Kim *et al.*, (2021) support this results stated that A BMI increase was associated with higher risks of coronary heart disease, heart failure, atrial fibrillation, all-cause stroke, haemorrhagic stroke, ischaemic stroke, hypertension, aortic valve stenosis, pulmonary embolism, and venous thrombo-embolism.

We found one unique fact through our review and sub-group analysis that men is more prone to CVD-related mortality. This fact was similar with the result of study that stated obese men were more prone to unfavourable CVD outcomes than obese women, although the difference was not statistically significant (Kim *et al.*, 2021).

We could assume safely that there is no problem regarding of age distribution between respodents in all articles included in this study because of the adjusted factors included in all studies was age. In younger or older people, being more than normal weight could risk to all kinds of disease including CVD. Studies by Bender *et al.*, (1999), Baker, Olsen and 17 rensen, (2007), and Tirosh *et al.*, (2011) supported this thesis explaining that there is increasing evidence for the link between adolescent overweight and obesity and cardiovascular and all-cause mortality.

Study by Matsunaga et al., 11017) suggested that being underweight increase risk of Coronary heart disease. The und 11 eight population had a 19.7% greater risk of CVD than did the normal-weight, and the overweight and obese population had a 50% and 96% increased risk, respectively. When adjusted with 2 variates, the relative risk for CVD elevated in underweight population (adjusted RR 1.34 [95% confidence interval (CI) 1.335–1.348]) (Park, Lee and Han, 2013) This unexpected result of the increased CVD risk in underweight group can be associated with various clinical factors, such as aging, sarcopenia, and poor nutritional status in underweight population. The CVD risk of underweight was more prominent in the younger population below 40 years old. Considering previous studies that low body muscle mass may be a risk factor for CVD, his may be due to the fact that the underweight of this population may have a relatively large decline in body

muscle mass than the older population, because the body muscle mass tends to occupy a relatively large portion of body weight in the younger population (Mora $et\ al.$, 2005; Sahin $et\ al.$, 2014).

Overweight and obesity is a multifactorial disease that results from interactions between genetics and lifestyle. The heritability for obesity is known to be around 40%, while the remainder can be explained by lifestyle factors, which suggests that being overweight and obese is a modifiable risk factor. In this context, the causal effect of overweight and obesity on nearly all specific cardiovascular outcomes provides an enthusiastic prospect in which lifestyle modification to reduce adiposity can result in the overall reduction of cardiovascular health problems and substantial health-economic burden (Eckel and Krauss, 1998; Day and Loos, 2011; van Vliet-Ostaptchouk, Snieder and Lagou, 2012; Jääskeläinen et al., 2013). Significant improvement in CVD morbidity and mortality may be achieved with improved monitoring and management of CVD risk factors, as recommended by WHO treatment guidelines (World Health Organization, 2016).

Strength

This study has several strengths. Firstly, the PRISMA method was used to do a meta-analysis and systematic review. Secondly, a broad searching strategy was employed to collect all relevant articles. Thirdly, the process of reviewing this study was done thoroughly by two independent reviewers. Fourthly, subgroup analysis based on the study characteristics was conducted to find essential findings.

Limitation

There are several limitations in this review. First, this study was limited to only English language articles, so the researchers considered publication bias's potential despite statistical analysis did not detect publication bias. Also, the researchers were not aware of any unpublished articles that fulfilled this study's criteria. Third, performed subgroup analysis was limited to only one characteristic, whereas more characteristics can be explored such as physical activity, age, and other health conditions. Finally, there are a limited number of studies on the association of BMI with CVD mortality, so further study is needed for more evidence.

Conclusion

In conclusion, being underweight and obese might increase CVD-related mortality in all populations, including males and females. This study adds important new information on the 14ks associated with being other than the normal category of BMI. We suggest more concern should be given to people with low and High BMI, because it may increase CVD-related mortality.

References

 Baker, J. L., Olsen, L. W. and Sørensen, T. I. A. (2007) 'Childhood body-mass index and the risk of coronary heart disease in adulthood.', *The New England journal of medicine*, 357(23), pp. 2329–2337. doi: 10.1056/NEJMoa072515.

- Bender, R. et al. (1999) 'Effect of age on excess mortality in obesity.', JAMA, 281(16), pp. 1498–1504. doi: 10.1001/jama.281.16.1498.
- 3) Chen, Y. et al. (2013) 'Association between body mass index and cardiovascular disease mortality in east Asians and south Asians: pooled analysis of prospective data from the Asia Cohort Consortium', BMJ (Clinical research ed.), 347, pp. f5446–f5446. doi: 10.1136/bmj.f5446.
- 4) 'Clinical guidelines on the identification, evaluation, and treatment of overweight and obesity in adults: executive summary. Expert Panel on the Identification, Evaluation, and Treatment of Overweight in Adults.' (1998) The American journal of clinical nutrition, 68(4), pp. 899–917. doi: 10.1093/ajcn/68.4.899.
- 5) Day, F. R. and Loos, R. J. F. (2011) 'Developments in obesity genetics in the era of genome-wide association studies.', *Journal of nutrigenetics and nutrigenomics*, 4(4), pp. 222–238. doi: 10.1159/000332158.
- 6) Deeks JJ, Higgins JPT, A. D. (2019) Analysing data and undertaking metaanalyses. In: Cochrane Handbook for Systematic Reviews of Interventions Wiley; 2019.
- Eckel, R. H. and Krauss, R. M. (1998) 'American Heart Association call to action: obesity as a major risk factor for coronary heart disease. AHA Nutrition Committee.', Circulation. United States, pp. 2099–2100. doi: 10.1161/01.cir.97.21.2099.
- 8) Feigin, V. L. et al. (2005) 'Risk factors for subarachnoid hemorrhage: an updated systematic review of epidemiological studies.', *Stroke*, 36(12), pp. 2773–2780. doi: 10.1161/01.STR.0000190838.02954.e8.
- 9) Flegal, K. M. *et al.* (2013) 'Association of all-cause mortality with overweight and obesity using standard body mass index categories: a systematic review and meta-analysis', *JAMA*, 309(1), pp. 71–82. doi: 10.1001/jama.2012.113905.
- 10) Godavitarne, C. *et al.* (2018) 'Understanding and interpreting funnel plots for the clinician.', *British journal of hospital medicine (London, England: 2005)*, 79(10), pp. 578–583. doi: 10.12968/hmed.2018.79.10.578.
- 11) Haslam, D. W. and James, W. P. T. (2005) 'Obesity.', *Lancet (London, England)*, 366(9492), pp. 1197–1209. doi: 10.1016/S0140-6736(05)67483-1.
- 12) Hong, S. *et al.* (2015) 'Body mass index and mortality among Korean elderly in rural communities: Kangwha Cohort Study', *PLoS ONE*, 10(2), pp. 1–12. doi: 10.1371/journal.pone.0117731.
- 13) Jääskeläinen, T. *et al.* (2013) 'Genetic predisposition to obesity and lifestyle factors--the combined analyses of twenty-six known BMI- and fourteen known waist:hip ratio (WHR)-associated variants in the Finnish Diabetes Prevention Study.', *The British journal of nutrition*, 110(10), pp. 1856–1865. doi: 10.1017/S0007114513001116.
- 14) JPT, H. (2003) 'Measuring inconsistency in meta-analyses', BMJ, pp. 557-60.
- 15) Katzmarzyk, P. T. *et al.* (2012) 'Body mass index and risk of cardiovascular disease, cancer and all-cause mortality', *Canadian Journal of Public Health*, 103(2), pp. 147–151. doi: 10.1007/bf03404221.
- 16) Kee, C. C. et al. (2017) 'Association of BMI with risk of CVD mortality and all-cause mortality', *Public Health Nutrition*, 20(7), pp. 1226–1234. doi: 10.1017/S136898001600344X.
- 17) Khan, S. S. et al. (2018) 'Association of Body Mass Index With Lifetime Risk of Cardiovascular Disease and Compression of Morbidity', JAMA cardiology,

- 3(4), pp. 280-287. doi: 10.1001/jamacardio.2018.0022.
- 18) Kim, M. S. *et al.* (2021) 'Association between adiposity and cardiovascular outcomes: an umbrella review and meta-analysis of observational and Mendelian randomization studies.', *European heart journal*, 42(34), pp. 3388–3403. doi: 10.1093/eurheartj/ehab454.
- 19) Kim, N. H. *et al.* (2015) 'Body mass index and mortality in the general population and in subjects with chronic disease in Korea: A nationwide cohort study (2002-2010)', *PLoS ONE*, 10(10), pp. 1–16. doi: 10.1371/journal.pone.0139924.
- 20) Kong, K. A. *et al.* (2017) 'Associations between body mass index and mortality or cardiovascular events in a general Korean population', *PLoS ONE*, 12(9), pp. 1–17. doi: 10.1371/journal.pone.0185024.
- 21) Lee, S. H. *et al.* (2018) 'Association between body mass index and mortality in the Korean elderly: A nationwide cohort study', *PLoS ONE*, 13(11), pp. 1–12. doi: 10.1371/journal.pone.0207508.
- 22) Lin, Y. K. et al. (2021) 'Association of body mass index with all-cause mortality in the elderly population of Taiwan: A prospective cohort study', Nutrition, Metabolism and Cardiovascular Diseases, 31(1), pp. 110–118. doi: 10.1016/j.numecd.2020.08.014.
- 23) Luijckx, E. *et al.* (2019) 'Joints effects of BMI and smoking on mortality of all-causes, CVD, and cancer', *Cancer Causes and Control*, 0(0), p. 0. doi: 10.1007/s10552-019-01160-8.
- 24) Matsunaga, M. *et al.* (2017) 'Similarities and differences between coronary heart disease and stroke in the associations with cardiovascular risk factors: The Japan Collaborative Cohort Study.', *Atherosclerosis*, 261, pp. 124–130. doi: 10.1016/j.atherosclerosis.2017.03.003.
- 25) Mora, S. *et al.* (2005) 'Interaction of body mass index and framingham risk score in predicting incident coronary disease in families.', *Circulation*, 111(15), pp. 1871–1876. doi: 10.1161/01.CIR.0000161956.75255.7B.
- 26) Obesity: preventing and managing the global epidemic. Report of a WHO consultation. (2000) World Health Organization technical report series. Switzerland.
- 27) OM, D. (2018) 'Meta-analysis: Key features, potentials and misunderstandings.', Res Pract Thromb Haemost, 2, pp. 658–63.
- 28) Page, M. J. et al. (2021) 'The PRISMA 2020 statement: an updated guideline for reporting systematic reviews.', BMJ (Clinical research ed.), 372, p. n71. doi: 10.1136/bmj.n71.
- 29) Park, D., Lee, J.-H. and Han, S. (2017) 'Underweight: another risk factor for cardiovascular disease?: A cross-sectional 2013 Behavioral Risk Factor Surveillance System (BRFSS) study of 491,773 individuals in the USA', *Medicine*, 96(48), pp. e8769–e8769. doi: 10.1097/MD.0000000000008769.
- 30) Sahin, S. et al. (2014) 'Intrinsic factors rather than vitamin D deficiency are related to insulin resistance in lean women with polycystic ovary syndrome.', European review for medical and pharmacological sciences, 18(19), pp. 2851–2856.
- 31) Sterne JAC, Hernán MA, Reeves BC, Savović J, Berkman ND, Viswanathan M, Henry D, et al. (2016) 'ROBINS-I: a tool for assessing risk of bias in non-randomized studies of interventions', *BMJ*, 355, p. i4919. doi: doi: 10.1136/bmj.i4919.
- 32) Tirosh, A. et al. (2011) 'Adolescent BMI trajectory and risk of diabetes versus coronary disease.', The New England journal of medicine, 364(14), pp. 1315-

- 1325. doi: 10.1056/NEJMoa1006992.
- 33) UN (2011) UN General Assembly Political declaration of the high-level meeting of the General Assembly on the prevention and control of non-communicable diseases.

 Available at: http://www.un.org/ga/search/view_doc.asp?symbol=A/66/L.1. Accessed March 21, 2022.
- 34) UN (2015) United Nations Goal 3: ensure healthy lives and promote well-being for all at all ages. Available at: http://www.un.org/sustainabledevelopment/health/. Accessed March 21, 2022
- 35) van Vliet-Ostaptchouk, J. V, Snieder, H. and Lagou, V. (2012) 'Gene-Lifestyle Interactions in Obesity.', *Current nutrition reports*, pp. 184–196. doi: 10.1007/s13668-012-0022-2.
- 36) World Health Organization (WHO) . (2014) Global Status Report on Noncommunicable Diseases 2014. Geneva.
- 37) World Health Organization. (2016) Consolidated guidelines on the use of antiretroviral drugs for treating and preventing HIV infection: recommendations for a public health approach. Second edition. Geneva.
- 38) Zheng, W. et al. (2011) 'Association between body-mass index and risk of death in more than 1 million Asians.', The New England journal of medicine, 364(8), pp. 719–729. doi: 10.1056/NEJMoa1010679.
- 39) et al. (2021) 'Impact of Body Mass Index on Obesity-Related Cancer and Cardiovascular Disease Mortality; The Japan Collaborative Cohort Study', Journal of Atherosclerosis and Thrombosis, pp. 1–16. doi: 10.5551/jat.63143.

Table 1 Characteristics of the included studies

No	Author	Method	Country	Sample Size	Years Follow Up	BMI Denominator and Hazard Ratio (CI 95%)	Outcome	Adjusted
ii	Hong et al., (2015)	Cohort	Korea	6166 (≥55 years)	1985-2008	Men 25-27.5 1.29 (0.90-1.85) Women 25-27.5 0.78 (0.58-1.03)	Lower BMI increased deaths from vascular diseases.	Age, marital status, Barthel Index, CCI, number of different medications purchased in the 120 days before index date, number of hospital admissions during 1 year before baseline, and period of index admission.
.2	Katzmarzyk et al., (2012)	Cohort	Canada	10,522 (18-74 years)	1986-1995	Men 25-29.9 1.61 (1.17-2.22) ≥30-34.9 1.71 (1.16-2.51) ≥35 2.16 (1.14-4.18) Women 25-29.9 1.44 (0.95-2.16) ≥30-34.9 1.78 (1.10-2.88) ≥35 1.86 (1.02-3.39)	The increased risk of CVD mortality associated with an elevated BMI was significant at levels above 30 kg/m.	Age, sex, exam year, smoking status, alcohol consumption and education.
è.	Kee et al., (2017)	Cohort	Malaysia	32,839 (≥ 18 years)	2006-2010	All Participants <18.5 1.35 (0.81-2.23) 25-29.9 1.03 (0.72-1.48) 250-34.9 1.40 (0.88-2.23) 255 2.15 (1.11-4.15)	Obesity with increased risk of CVD mortality.	Age group (18–39, 40–59 and ≥60 years), gender (male and female) and ethnicity (Malays, Chinese, Indian and Others).
4.	Khan <i>et al.</i> , (2018)	Cohort	USA	190,672 (20-89 years)	1964-2015	Man <18.5 0.54 (0.07-3.87) 25-29.9 1.23 (1.01-1.51) Women <18.5 0.87 (0.41-1.86) 25-29.9 1.04 (0.84-1.27)	Overweight and obesity were associated with significantly increased risk for CVD mortality.	Age, race/ethnicity, and smoking status.
δ.	Kim et al., (2015)	Cohort	Korea	153,484 (≥ 30 years)	2002-2010	All Participants <18.5 1.38 (0.92-2.08) Men <18.5 0.94 (0.41-2.11) Women <18.5 2.36 (1.31-4.26)	A positive association between severe obesity and mortality risk was prominent for cases of CVD mortality	Age, sex, smoking status, alcohol intake, physical activity, socioeconomic status, and body weight change.
9	Kong et al., (2017)	Cohort	Korea	415,796 (≥ 30 years)	2002-2012	Men 27.5-30 1.20 (0.89-1.62) >30 1.01 (0.59-1.74) Women 27.5-30 0.86 (0.60-1.23) >30 1.50 (1.00-2.26)	Men with a BMI < 22.5 kg/m2 and women with a BMI < 20 kg/m2 displayed an increased risk of cardiovascular	Age, behavior, income, and family history of cardiovascular disease.

7.	Lee et al., (2018)	Cohort	Korea	75,856 (≥65 years)	2009-2013	All Participants <18.5 2.19 (1.59-3.02) 25-27.5 1.02 (0.80-1.31) 27.5-30 0.95 (0.65-1.38)	mortality. Cardiovascular-related mortality had the lowest HR in the slightly obese group	Age, sex. smoking status, drinking status, exercise level, SES, and waist circumference.
						230 0.80 (0.41-1.30)	(27.3 - Bivil < 30 kg/m2), but this was not statistically significant.	
∞ ⁱ	Lin et al., (2021)	Cohort	Taiwan	81,221 (≥65 years)	2006-2011	All Participants <18.5 1.98 (1.67-2.35)	The BMI of lowest cause-specific mortality was between 28 kg/m2 and 29 kg/m2 in circulation	Age, smoking status, and sex.
							mortality.	
6	Luijckx et al., Cohort (2019)	Cohort	USA	17,483 (≥18 years)	1988-2011	All Participants <18.5 1.26 (0.67–2.39) ≥30 1.37 (1.12–1.70) Men	CVD mortality risk was the highest among obese current smokers (3.33 [2.98–5.33])	Age, alcohol, race, marital status, education, activity.
						<18.5 1 (0.55–1.82) >30 1.31 (0.96–1.80) Women		
						<18.5 1.42 (0.60–3.35) ≥30 1.45 (1.07–1.95)		
10.	 Matsunaga et al., (2021) 	Cohort	Japan	110,585 (40-79	1988-1990	Men <18.5 1.51 (1.13–2.02)	A BMI more than 25 kg/m2 is associated	Age, education level, area of residence, smoking status, alcohol drinking, physical
				years)		25-27.4 1.42 (1.17–1.74) Women	with an increased risk CVD in male or	activity, and history of liver disease and blood transfusion.
						<18.5 1.18 (0.95–1.45) 25-27.4 1.13 (0.92–1.39)	female.	
401		00 4 80 4 80 40 11	0000	36 77 76 77	1 14			

<18.5 = underweight; 25-27.5, 27.5-30 and 25-29.9 = overweight; \ge 30 and \ge 35 = obesity

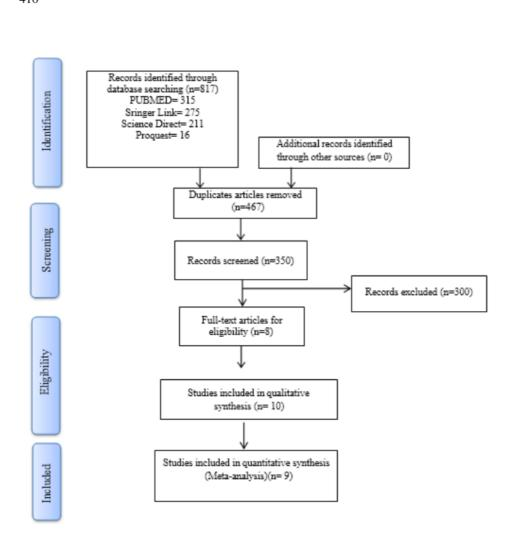
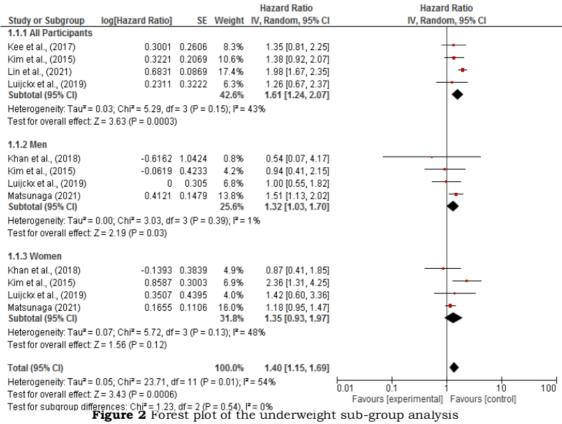
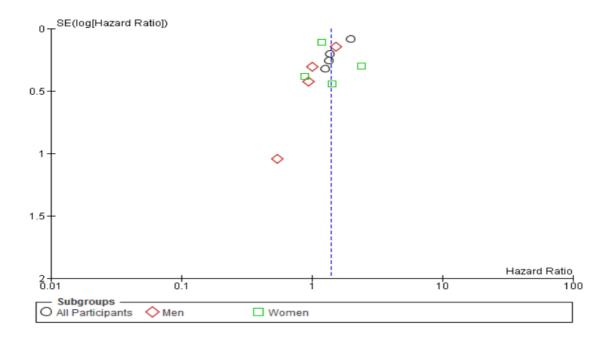


Figure 1 PRISMA Flowchart





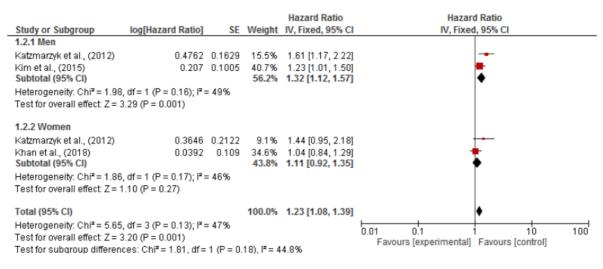
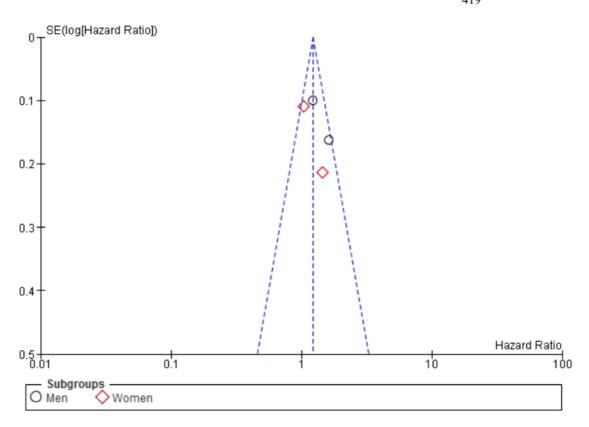


Figure 4 Forest plot of the overweight sub-group analysis





 $\textbf{Figure 5} \ \text{Funnel plot of the overweight}$

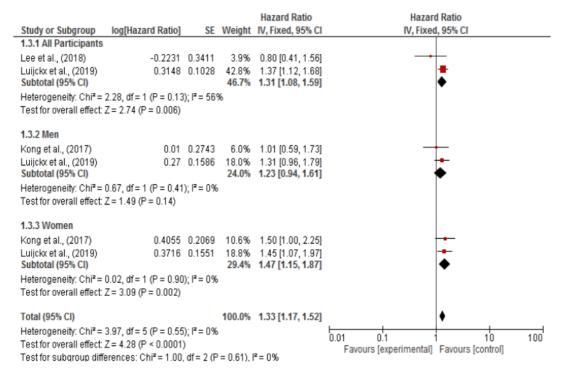


Figure 6 Forest plot of obesity sub-group analysis

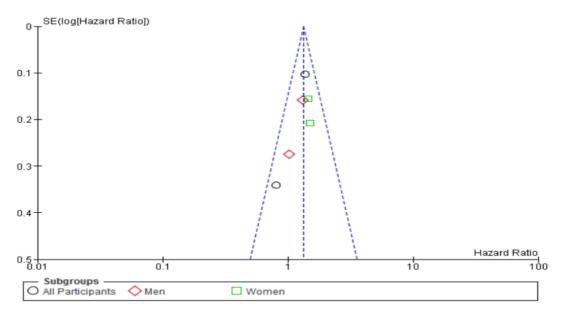


Figure 7 Funnel plot of obesity

The Association between Body Mass Index and Cardiovascular-Related Mortality: A Systematic Review and Meta-Analysis

ORIGINALITY REPORT

SIMILARITY INDEX

INTERNET SOURCES

14%

PUBLICATIONS

STUDENT PAPERS

PRIMARY SOURCES

Haonan Tian, Congman Xie, Min Lin, Hongmei Yang, Aishu Ren. "Effectiveness of orthodontic temporary anchorage devices in canine retraction and anchorage preservation during the two-step technique: A systematic review and meta-analysis", Research Square Platform LLC, 2019

Publication

nlist.inflibnet.ac.in Internet Source

1 %

1 %

Xiaogao Pan, Zhenhua Xing, Guifang Yang, Ning Ding, Yang Zhou, Xiangping Chai. "Obesity Increases In-Hospital Mortality of Acute Type A Aortic Dissection Patients Undergoing Open Surgical Repair: A Retrospective Study in the Chinese Population", Frontiers in Cardiovascular Medicine, 2022

Publication



Jeffery J. Honas, James L. Early, Doren D. Frederickson, Megan S. O'Brien. "Predictors

of Attrition in a Large Clinic-Based Weight-Loss Program", Obesity Research, 2003

Publication

Eva W Iepsen, Signe S Torekov, Jens J Holst.
"Therapies for inter-relating diabetes and obesity – GLP-1 and obesity", Expert
Opinion on Pharmacotherapy, 2014

1 %

- Publication
- Hiromu Miyake, Shogo Seo, Agostino Pierro. "Laparoscopy or laparotomy for adhesive bowel obstruction in children: a systematic review and meta-analysis", Pediatric Surgery International, 2017

1%

- Publication
- Yang Zhao, Ranran Qie, Minghui Han, Shengbing Huang et al. "Association of BMI with cardiovascular disease incidence and mortality in the patients of type 2 diabetes mellitus: A systematic review and doseresponse meta-analysis of cohort studies", Nutrition, Metabolism and Cardiovascular Diseases, 2021

1%

- Publication
- Mee-Kyoung Kim, Kyungdo Han, Jae-Hyoung Cho, Hyuk-Sang Kwon, Kun-Ho Yoon, Seung-Hwan Lee. "A model to predict risk of stroke in middle-aged adults with type 2 diabetes generated from a nationwide population-based cohort study in Korea", Diabetes

Research and Clinical Practice, 2020

1 %

Publication

9	Xueli Yuan, Wenqing Ni, Rui Wang, Hongshan Chi, Yuanying Sun, Deliang Lv, Peng Liu, Jian Xu. "6-Year trends in lipids among adults in Shenzhen, China", Journal of Public Health, 2019	1 %
10	Maleesa M. Pathirana, Anna Ali, Zohra S Lassi, Margaret A. Arstall, Claire T. Roberts, Prabha H. Andraweera. "Protective Influence of Breastfeeding on Cardiovascular Risk Factors in Women With Previous Gestational Diabetes Mellitus and Their Children: A Systematic Review and Meta-Analysis", Journal of Human Lactation, 2021	1%
11	Haowei Wang, Jeffrey E. Stokes. "Trajectories of rural-urban disparities in biological risks for cardiovascular disease among Chinese middle-aged and older adults", Health & Place, 2020 Publication	1 %
12	wjgnet.com Internet Source	1 %
13	Kazunori Kasama, Yosuke Seki, Tsuyoshi Yamaguchi. "Chapter 6 Bariatric and Metabolic Surgery for Asians", IntechOpen, 2012 Publication	1 %

14	Internet Source	1 %
15	Artha Budi Susila Duarsa, Aena Mardiah, Fachrudi Hanafi, Dany Karmila, Ayu Anulus. "Health belief model concept on the prevention of coronavirus disease-19 using path analysis in West Nusa Tenggara, Indonesia", International Journal of One Health, 2021 Publication	1 %
16	Sun Ha Jee, Jae Woong Sull, Jungyong Park, Sang-Yi Lee, Heechoul Ohrr, Eliseo Guallar, Jonathan M. Samet. "Body-Mass Index and Mortality in Korean Men and Women", New England Journal of Medicine, 2006 Publication	1 %
17	cardiab.biomedcentral.com Internet Source	1 %
18	Jie Tian, Chunjian Zuo, Guanchu Liu, Pengyu Che, Gang Li, Xiang Li, Huanwen Chen. "Cumulative evidence for the relationship between body mass index and the risk of esophageal cancer: An updated meta - analysis with evidence from 25 observational studies", Journal of Gastroenterology and Hepatology, 2019 Publication	1 %
19	Xue Tian, Yingting Zuo, Shuohua Chen, Yijun	1 %

Zhang, Xiaoli Zhang, Qin Xu, Yanxia Luo,

Shouling Wu, Anxin Wang. "Association of Lipid, Inflammatory and Metabolic Biomarkers With Age at Onset for Incident Cardiovascular Disease", Research Square Platform LLC, 2022

Publication

Exclude quotes On Exclude bibliography On

Exclude matches

< 1%